規格承認書

SPECIFICATION FOR APPROVAL

客戶名和 (CUSTOMER 客戶料號 (PART NO)	<u> </u>	&F	
品名規模 (DESCRIPTI 送樣日其 (SENDING D): 200	3923824H 19-3-17	
客戶簽章: SIGNATURE	永林與電子	子(深圳)有阿	艮公司制作
	审核: APPROVED BY:	确 认: CHECKED BY:	作成: PREPARED BY:
	周向阳	吴明峰	周园

敬請"客戶簽章"欄簽核後將零件承認書回傳永林與公司,以便後續作業,謝謝!



永林與科技有限公司 YOUNG LIN TECH CO.,LTD. 致宣電子深圳有限公司 ZHI XUAN ELECTRONICS(SHENZHEN)CO.,LTD.

ISO9001(2000)
ISO14001
CERTIFIED SUPPLIER

[Version and Internation of the content of the conten

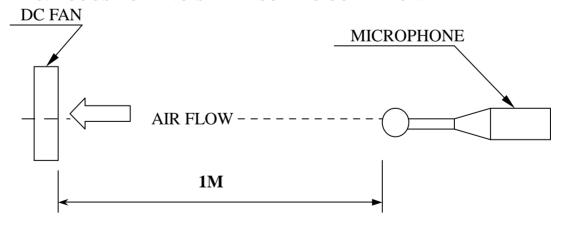
SPECIFICATION FOR APPROVAL

TO: TM&F	SAMPLE ISSUE NO.: YLM0090327-1		
MODEL: DFB923824H	SAMPLE ISSUE DATE: 2009-3-17		
PART NAME: DC FAN(RoHS)	SAMPLE Q'TY: 30PCS		
	REV: 0		
1. SCOPE:			
THIS SPECIFICATION DEFINES THE E	ELECTRICAL AND MECHANICAL		
CHARACTERISTICS OF THE DC BRU	SHLESS FAN.THE FAN		
MOTOR IS WITH TWO PHASES AND	FOUR POLES.		
2. CHARACTERS:			
	DESCRIPTION		
RATED VOLTAGE	24VDC		
OPERATION VOLTAGE			
STARTING VOLTAGE	17VDC(ON/OFF)		
INPUT CURRENT	0.11 ± 0.02 A		
	3000 RPM <u>+</u> 10%		
	+		
(AT ZERO STATIC PRESSURE)	63.40CFM		
AIR PRESSURE	1		
ACOUSTICAL NOISE (AVG.)	4.94mmH ₂ O		
L			
<u>SAFETY TYPE</u>			
(Continued) Page: 1			

YOUNG LIN TECH CO., LTD,	
MODEL: DFB923824H	
INSULATION STRENGTH	10 MEG OHM MIN.AT 500 VDC (BETWEEN FRAME AND (+) TERMINAL)
DIELECTRIC STRENGTH	5 mA MAX. AT 500 VAC 60 H _Z ONE MINUTE, (BETWEEN FRAME AND (+) TERMINAL)
LIFE EXPECTANCE	50,000 HOURS CONTINUOUS OPERATION AT 25°C WITH 15~65 %RH.
ROTATION	WIDDERSHINS VIEW FROM FRAME PLATE SIDE
OVER CURRENT SHUT DOWN	THE CURRENT WILL SHUT DOWN WHEN LOCKING ROTOR.
LEAD WIRE	UL 1007–AWG #24 BLACK BLACK : (-) RED RED : (+)

NOTES: 1. ALL READINGS ARE MEASURED AFTER STABLY WARMING UP THROUGH 10 MINUTES.

- 2. THE VALUES WRITTEN IN PARENS, ARE LIMITED SPEC.
- 3. ACOUSTICAL NOISE MEASURING CONDITION:



NOISE IS MEASURED AT RATED VOLTAGE IN FREE AIR IN ANECHOIC CHAMBER WITH B & K SOUND LEVEL METER WITH MICROPHONE AT A DISTANCE OF ONE METER FROM THE FAN INTAKE

Page: 2

YOUNG LI	N TECH CO., LTD,	
 МОДЕ <u>L</u> : <u>Г</u>		
3. MECHAN		
3-2. FRA 3-3. IMPI 3-4. BEA	ME — — — — — — — — — ELLER — — — — — — — — — — — .RING SYSTEM — — — — — —	— — — — SEE DIMENSIONS DRAWING — — — — — — PLASTIC UL: 94V-0 — — — — — — TWO BALL BEARING — — — — — — — 162GRAMS
4. ENVIRO	NMENTAL:	
4.2. STO 4-3. OPE	RAGE TEMPERATURE $---$ RATING HUMIDITY $----$	
5. PROTEC	TION:	
DRO	IINIMUM PACKAGING CONDITI	ON FAN WITHSTANDS EACH ONE M DISTANCE HEIGHT ONTO 10 MM
IMP		PROTECTS MOTOR FROM FIRE IN 15 DITION AT THE RATED VOLTAGE.

6	RF	OZONE	DEbi	FTING	SUB	STANC	'FS.
v.	ILL	OZUNE			D	\mathbf{D}	Li

6-1.RESTRICTION SUBSTANCES OF SAMPLE ARE AS FOLLOWS: Pb(PPM) < 1000 Cd(PPM) < 1000 Hg(PPM) < 1000 Cr6 $^{+}$ (PPM) < 1000 PBBs (PPM) < 1000 PBDEs (PPM) < 1000

	Resea	ment	
YLTC	Approved BY:	Checked BY:	Prepared BY:
	周向阳	吴明峰	周园

Page: 3

IMPORTANT NOTES & GENERAL INSTRUCTIONS

- 1. Any item which is needed to add into specification shall be determined on customer's prior written request. If no information given , fan will be delivered based on our standard judgment.
- 2. Customer shall confirm the matching and reliability of fan on actual set or unit application.

This include confirmation on set or unit life, electrical noise, mechanical noise, Vibration, static electricity, electric power noise, drift, electric resonance between motor and control circuit, mechanical resonance between motor and chassis, irregular movement of set due to motor noise, irregular movement of set in strong electromagnetic field, damaged by lightning surge earthing method etc

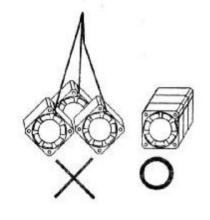
- 3. In order to improve the performance within the scope of specification, parts or material changes are subject to prior notice to customer.
- 4. Any revisions on the specification shall be done based on mutual discussion and agreement.
- 5. When any trouble occurs, both parties shall discuss on this specification to solve the matters. In this case, our guarantee is only limited to fans

Page: 4

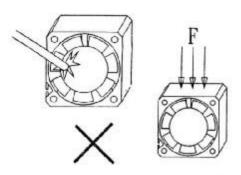
風扇使用注意事項



HOW TO HANDLE FAN PROPERLY?

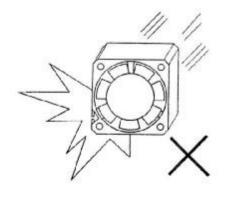


- 取用風扇,輕取外框兩側,不可 拉扯導線。
- 1. Hold the fan by frame side. Do not hold lead wires to support the fan.

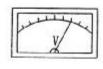


- 2. 取用風扇, 不可碰觸或擠壓扇葉與 外框.
- 2. No touching or pressing on the impeller hub.

 Avoid crushing the frame side.



- 3. 風扇巖禁掉落地面, 或敲擊外框任何面.
- 3. Do not drop on the ground.
 Do not pound on the frame side.





- 4. 風扇電源需依照規格電壓安裝使用.
- 4. Connect leads priperly and applty voltage according to specification.

Page: 4

